200mA,30V Schottky Barrier Diode Array

Features

- Fast Switching Speed
- Low Forward Voltage Drop
- Halogen-free RoHS Compliant
- Surface Mount Package

Mechanical Data

- Voltage Clamping
- Reverse Polarity Protection
- High Speed Switching





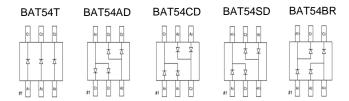
Marking:

BAT54T: KLA

SOT-363

BAT54AD: KL6 BAT54SD: KL8 BAT54CD: KL7 BAT54BR: KLB

Pin definition



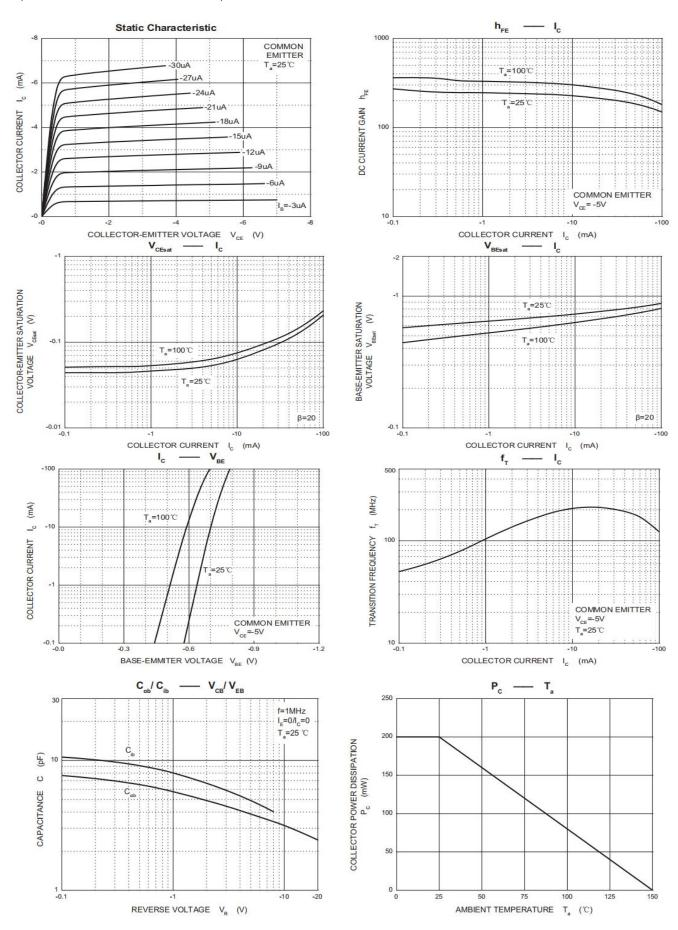
Maximum Ratings & Electrical Characteristics(TA=25°C unless otherwise noted)							
Parameter	Symbol	BAT54T	BAT54AD	BAT54CD	BAT54SD	BAT54BR	Unit
Repetitive Peak Reverse Voltage	V_{RRM}	30			V		
Repetitive Peak Forward Current	I _{FRM}	300			mA		
Non-repetitive Peak Forward Current	I _{FM}	200			mA		
Non-Repetitive Peak Forward Surge Current @ t<1.0s	I _{FSM}	600			mA		
Power Dissipation	P_D	200			mW		
Junction-to-AmbientThermal Resistance	$R_{\Theta JA}$	625			°C/W		
Junction and Storage Temperatureoa	T_{J} T_{STG}	-65~+150			°C		

Electrical Specifications(TA=25°C unless otherwise noted)						
Parameter	Symbol	Test Conditions	Limits			Unit
raiailietei		rest Conditions	Min	Тур	Max	Offic
Forward Voltage per Diode(Note1)	V _F	$I_F = 0.1 \text{mA}, T_J = 25^{\circ}\text{C}$			0.24	V
		I _F = 1mA, T _J = 25°C			0.32	V
		I _F = 10mA, T _J = 25°C			0.40	V
		I _F = 30mA, T _J = 25°C			0.50	V
		I _F = 100mA, T _J = 25°C			1.00	V
Reverse Voltage	V_R	I _R =100μA, T _J = 25°C	30			
ReverseCurrent@RatedV _R per Diode(Note2)	I _R	VR=25V, T _J = 25°C			2	uA
Total Capacitance	Ст	1MH _Z ,V _R =1V	0.5		10	pF
Reverse Recovery Time	Trr	$I_F = I_R = 10 \text{mA},$ $R_L = 100 \Omega$ $I_{RR} = 1 \text{mA}$			5	nS



Ratings and Characteristics Curves

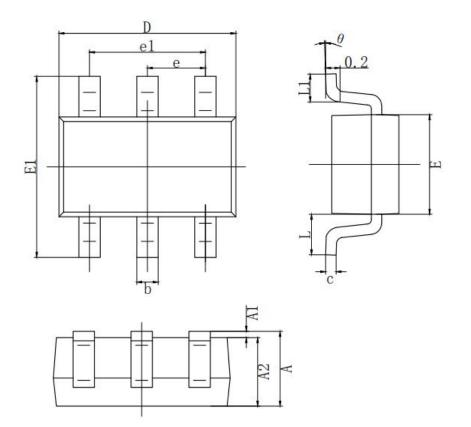
(TA = 25°C unless otherwise noted)





Package Outline Dimensions

millimeters



	MILLIMETER			
SYMBOL	MIN	MAX		
A	0.900	1. 100		
A1	0.000	0. 100		
A2	0.900	1.000		
b	0.150	0. 350		
c	0.080	0. 150		
D	2.000	2. 200		
Е	1. 150	1. 350		
E1	2. 150 2. 4			
e	0. 650 TYP.			
el	1. 200 1. 4			
L	0. 525 REF.			
L1	0. 260 0. 4			
θ	0°	8°		

Revision History

Document Version	Date of release	Description of changes	
Rev.A	2019.06.07	First issue	

BAT54T-AD-CD-SD-BR

GOOD-ARK Electronics

Disclaimers

These materials are intended as a reference to assist our customers in the selection of the Suzhou Good-Ark product best suited to the customer's application; they do not convey any license under any intellectual property rights, or any other rights, belonging to Suzhou Good-Ark Electronics Co., Ltd.or a third party.

Suzhou Good-Ark Electronics Co., Ltd. assumes no responsibility for any damage, or infringement of any third-party's rights, originating in the use of any product data, diagrams, charts, programs, algorithms, or circuit application examples contained in these materials.

All information contained in these materials, including product data, diagrams, charts, programs and algorithms represents information on products at the time of publication of these materials, and are subject to change by Suzhou Good-Ark Electronics Co., Ltd. without notice due to product improvements or other reasons. It is therefore recommended that customers contact Suzhou Good-Ark Electronics Co., Ltd. or an authorized Suzhou Good-Ark Electronics Co., Ltd. for the latest product information before purchasing a product listed herein. The information described here may contain technical inaccuracies or typographical errors. Suzhou Good-Ark Electronics Co., Ltd. assumes no responsibility for any damage, liability, or other loss rising from these inaccuracies or errors. Please also pay attention to information published by Suzhou Good-Ark Electronics Co., Ltd. by various means, including our website home page.

(http://www.goodark.com)

When using any or all of the information contained in these materials, including product data, diagrams, charts, programs, and algorithms, Please be sure to evaluate all information as a total system before making a final decision on the applicability of the information and products. Suzhou Good-Ark Electronics Co., Ltd. assumes no responsibility for any damage, liability or other loss resulting from the information contained herein.

The prior written approval of Suzhou Good-Ark Electronics Co., Ltd. is necessary to reprint or reproduce in whole or in part these materials.

Please contact Suzhou Good-Ark Electronics Co., Ltd. or an authorized distributor for further details on these materials or the products contained herein.