

SOT-23 Plastic-Encapsulate Tranaiators

Features

- Complementary to BC846/BC847/BC848
- Power Dissipation of 200mW
- Ideally suited for automatic insertion
- For switching and AF amplifier applications

Mechanical Data

- Small Outline Plastic Package
- Epoxy UL: 94V-0
- Mounting Position: Any





SOT-23

Marking: BC856A=3A BC857A=3E BC858A=3J BC856B=3B BC857B=3F BC858B=3K BC857C=3G BC858C=3L



Pin definition

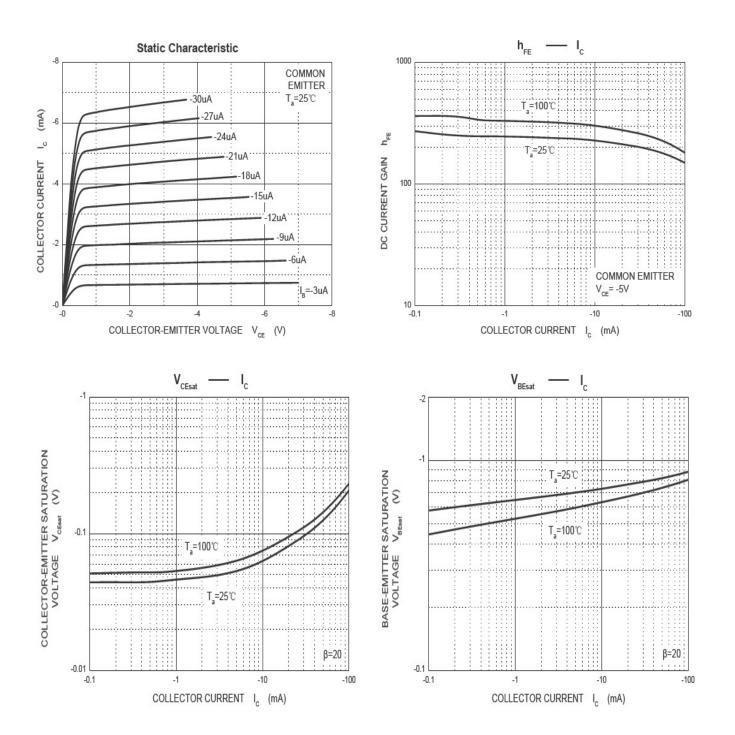
Maximum Ratings & Thermal Characteristics (TA=25°C unless otherwise noted)				
Parameters	Symbol		Value	Unit
		BC856	-80	
Collector-Base Voltage	V _{CBO}	BC857	-50	V
		BC858	-30	
		BC856	-65	
Collector-Emitter Voltage	V _{CEO}	BC857	-45	V
		BC858	-30	
Emitter -Base Voltage	V _{EBO}		-6	V
Collector Current-Continuous	Ι _C		-100	mA
Collector Power Dissipation	Pc		200	mW
Junction Temperature	TJ		150	°C
Storage Temperature	T _{STG}		-55-+150	°C
Thermal resistance From junction to ambient	R _{θJA}		625	°C/W

Electrical Characteristics(TA=25°C unless otherwise noted)							
				Limits			
Paramete	Symbols	Test Condition	Min	Max	Unit		
Collectorbase breakdown voltage	V(BR)CBO	IC=-10uA, IE=0 BC856 BC857 BC858	-80 -50 -30		V		
Collectoremitter breakdown voltage	V(BR)CEO	IC=-10mA, IB=0 BC857 BC858	-65 -45 -30		V		
Emitter-base breakdown voltage	V(BR)EBO	IE=10uA, IC=0	-6		V		
Collector cutoff current	Ісво	VCB=-70V, IE=0 BC856 VCB=-45V, IE=0 BC857 VCB=-25V, IE=0 BC858	_	-100	nA		
Collector cutoff current	ICEO	VCE=-60V, IB=0 BC856 VCE=-40V, IB=0 BC857 VCE=-25V, IB=0 BC858		-100	nA		
Emitter cutoff current	IEBO	VEB=-5V, IC=0		-100	nA		
DC current gain	hFE	VCE=-5V, IC=-2mA BC856B;BC857B;BC858 BC856B;BC857B;BC858 BC857C;BC858	3 220	250 475 800			
Collectoremitter saturation voltage	VCE(sat)	IC=-100mA, IB=-5mA		-0.50	V		
Base-emitter saturation voltage	VBE(sat)	IC=-100mA, IB=-5mA		-1.10	V		
Transition frequency	f⊤	VCE=-5V, IC=-10mA,f=100MHz 100			MHz		
Collector output capacitance	Cob	VCB=-10V, f=1MHz 4.5		pF			



Ratings and Characteristics Curves

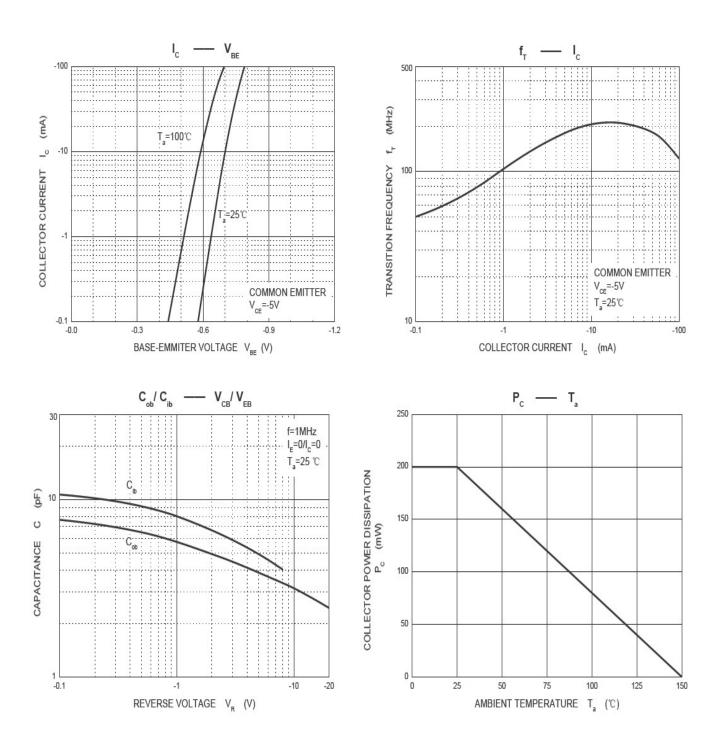
(TA = 25°C unless otherwise noted)





Ratings and Characteristics Curves

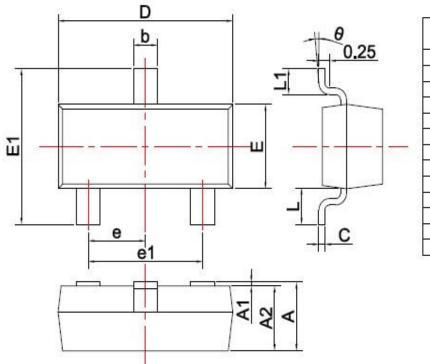
(TA = 25°C unless otherwise noted)





Package Outline Dimensions

millimeters



0144001	DIMENSIONS		
SYMBOL	MIN.	MAX	
A	0.900	1.150	
A1	0.000	0.100	
A2	0.900	1.050	
b	0.300	0.500	
С	0.080	0.150	
D	2.800	3.000	
E	1.200	1.400	
E1	2.250	2.550	
е	0.950TYP		
e1	1.800 2.00		
L	0.550REF		
L1	0.300	0.500	
6	0°	8°	

Revision History

Document Version	Date of release	Description of changes
Rev.A	2017.02.17	First issue



BC856-BC857-BC858 GOOD-ARK Electronics

Disclaimers

These materials are intended as a reference to assist our customers in the selection of the Suzhou Good-Ark product best suited to the customer's application; they do not convey any license under any intellectual property rights, or any other rights, belonging to Suzhou Good-Ark Electronics Co., Ltd.or a third party.

Suzhou Good-Ark Electronics Co., Ltd. assumes no responsibility for any damage, or infringement of any third-party's rights, originating in the use of any product data, diagrams, charts, programs, algorithms, or circuit application examples contained in these materials.

All information contained in these materials, including product data, diagrams, charts, programs and algorithms represents information on products at the time of publication of these materials, and are subject to change by Suzhou Good-Ark Electronics Co., Ltd. without notice due to product improvements or other reasons. It is therefore recommended that customers contact Suzhou Good-Ark Electronics Co., Ltd. or an authorized Suzhou Good-Ark Electronics Co., Ltd. for the latest product information before purchasing a product listed herein. The information described here may contain technical inaccuracies or typographical errors. Suzhou Good-Ark Electronics Co., Ltd. assumes no responsibility for any damage, liability, or other loss rising from these inaccuracies or errors. Please also pay attention to information published by Suzhou Good-Ark Electronics Co., Ltd. by various means, including our website home page. (http://www.goodark.com)

When using any or all of the information contained in these materials, including product data, diagrams, charts, programs, and algorithms, Please be sure to evaluate all information as a total system before making a final decision on the applicability of the information and products. Suzhou Good-Ark Electronics Co., Ltd. assumes no responsibility for any damage, liability or other loss resulting from the information contained herein.

The prior written approval of Suzhou Good-Ark Electronics Co., Ltd. is necessary to reprint or reproduce in whole or in part these materials.

Please contact Suzhou Good-Ark Electronics Co., Ltd. or an authorized distributor for further details on these materials or the products contained herein.