

GOOD-ARK Electronics

40A, 1200V Silicon Carbide Schottky Diode

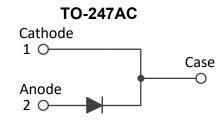
Features

- High-Frequency Operation
- Zero Reverse Recovery Current
- Temperature-Independent Switching
- Extremely Fast Switching
- Plastic package has underwriters Laboratory
 Flammability Classification 94V-0
- Halogen-free according to IEC 61249-2-21



- Boost Diodes in PFC or DC/DC stages
- LED Lighting Power Supplies
- Power Factor Correction





Mechanical Data

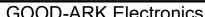
- Case: Epoxy, Molded
- Finish: All External Surfaces Corrosion Resistant and Terminal Leads are Readily Solderable
- Lead Temperature for Soldering Purposes: 260°C Max. for 10 sec
- Shipped 50 units per plastic tube

Maximum Ratings & Electrical Characteristics(TA=25°C unless otherwise noted)					
Parameter	Symbol	GS40D120SP	Unit		
Maximum repetitive peak reverse voltage	VRRM	1200	٧		
Working peak reverse voltage	VRWM	1200	V		
Maximum DC blocking voltage	VDC	VDC 1200			
	Tc=25°C		93	А	
Maximum average forward rectified current	Tc=135°C	lF(AV)	42.5		
	Tc=138°C		40		
Peak forward surge current, tp=10ms,Half Sin	IFSM	330	Α		
Dower discinction	Tc=25°C	Ptot	349	W	
Power dissipation	Tc=110°C	Ptot	150	VV	
Operating junction temperature range	TJ	TJ -55 to +175			
Storage temperature range	Тѕтс	-55 to +175	°C		



Electrical Specifications(Ta=25°C unless otherwise noted)						
Parameter	Symbol	Test Conditions	Тур	Max	Unit	
Forward drop voltage	VF	IF=40A, TJ=25°C	1.49	1.80	- V	
		IF=40A, TJ=175°C	2.10	2.60		
Poverse leakage surrent @reted Vs	In	V _R =1200V, T _J =25°C	30	200		
Reverse leakage current @rated VR	lR	V _R =1200V, T _J =175°C	150	500	μA	
Total capacitive charge	Qc	VR=800V, IF=40A, TJ=25°C	274	ı	nC	
Total capacitance	С	V _R =800V, T _J =25°C, f=1MHz	181	1	pF	

Thermal-Mechanical Specifications (TA=25°C unless otherwise noted)				
Parameter	Symbol	Тур	Max	Unit
Thermal Resistance, Junction to Case	Rejc	0.43	-	°C /W





Ratings and Characteristics Curves

(TA = 25°C unless otherwise noted)

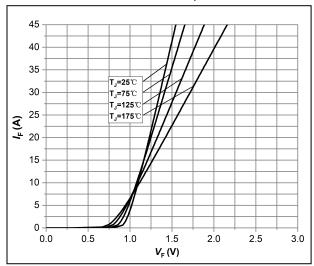


Fig.1 -Forward Characteristics

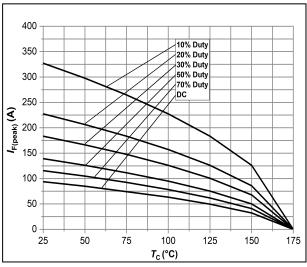


Fig.3 -Current Derating

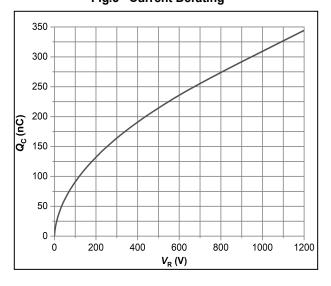


Fig.5 -Total Capacitance Charge vs. Reverse Voltage

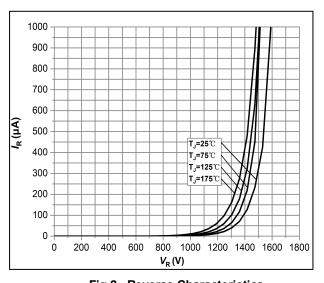


Fig.2 -Reverse Characteristics

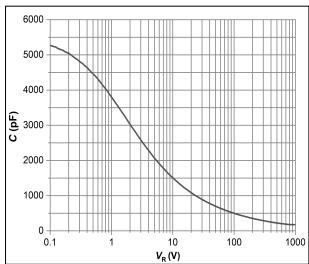


Fig.4 - Capacitance vs. Reverse Voltage

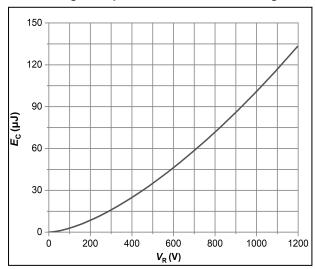

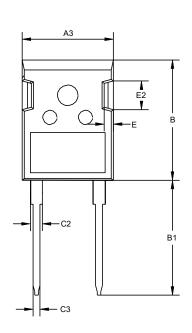


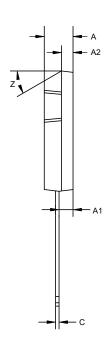
Fig.6 - Typical Capacitance Stored Energy

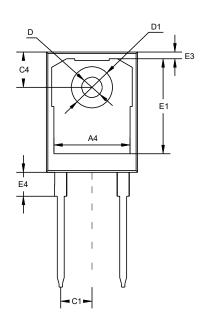


Package Outline Dimensions (Unit: millimeters)

TO-247AC



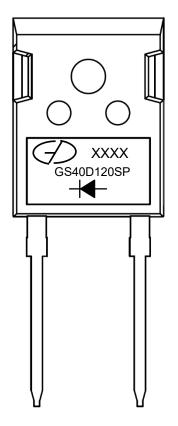




TO-247AC							
	Min.	Nom.	Max.		Min.	Nom.	Max.
Α	4.7	5	5.2	C3	1.1	1.2	1.3
A1	2.3		2.5	C4	6.04	6.15	6.30
A2	1.9	2	2.1	D	3.5	3.6	3.7
A3	15.48	15.88	16.28	D1	7	7.19	7.4
A4	13.06	13.26	13.56	Е	1.5	1.6	1.7
В	20.8	20.95	21.1	E1		16.55	
B1	19.8	20	20.32	E2	4.9	5.0	5.1
С	0.5	0.6	0.7	E3	0.95	1.17	1.35
C1	5.34	5.44	5.54	E4		4.17	4.5
C2		2		Ζ		30°	



Marking Outline



- Logo Mark:
- 2. Data code: XXXX
- 3. Part Name:GS40D120SP
- 4. Polarity:

Revision History

Document Version	Date of release	Description of changes
Rev.A	2022.06.22	Preliminary Datasheet





GOOD-ARK Electronics

Disclaimers

These materials are intended as a reference to assist our customers in the selection of the Suzhou Good-Ark product best suited to the customer's application; they do not convey any license under any intellectual property rights, or any other rights, belonging to Suzhou Good-Ark Electronics Co., Ltd.or a third party.

Suzhou Good-Ark Electronics Co., Ltd. assumes no responsibility for any damage, or infringement of any third-party's rights, originating in the use of any product data, diagrams, charts, programs, algorithms, or circuit application examples contained in these materials.

All information contained in these materials, including product data, diagrams, charts, programs and algorithms represents information on products at the time of publication of these materials, and are subject to change by Suzhou Good-Ark Electronics Co., Ltd. without notice due to product improvements or other reasons. It is therefore recommended that customers contact Suzhou Good-Ark Electronics Co., Ltd. or an authorized Suzhou Good-Ark Electronics Co., Ltd. for the latest product information before purchasing a product listed herein. The information described here may contain technical inaccuracies or typographical errors. Suzhou Good-Ark Electronics Co., Ltd. assumes no responsibility for any damage, liability, or other loss rising from these inaccuracies or errors. Please also pay attention to information published by Suzhou Good-Ark Electronics Co., Ltd. by various means, including our website home page.

(http://www.goodark.com)

When using any or all of the information contained in these materials, including product data, diagrams, charts, programs, and algorithms, Please be sure to evaluate all information as a total system before making a final decision on the applicability of the information and products. Suzhou Good-Ark Electronics Co., Ltd. assumes no responsibility for any damage, liability or other loss resulting from the information contained herein.

The prior written approval of Suzhou Good-Ark Electronics Co., Ltd. is necessary to reprint or reproduce in whole or in part these materials.

Please contact Suzhou Good-Ark Electronics Co., Ltd. or an authorized distributor for further details on these materials or the products contained herein.